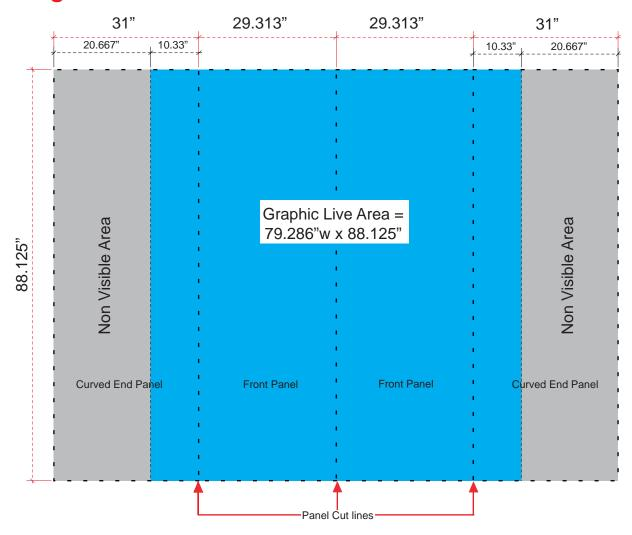


7ft Straight Frame



Front Panel Size: 29.313" x 88.125" End Panel Size: 31" x 88.125"

Finishing

- Refer to Panel Specifications page.

Product Number: Quadro S

Process: Lambda Photo Imaging

Material: Bright

Effective Date: 11/11/2009

NOTE - Graphic files must be @ 150 dpi finished size.

- These dimensions are for graphic layout purposes.



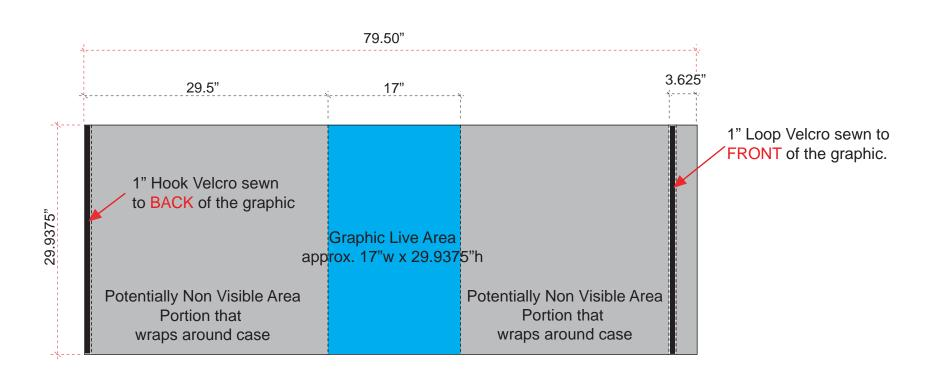
Small Oval Case-to-Counter Conversion Graphic Wrap Dimensions

Product Number: Quadro S

Process: Lambda Photo Imaging

Material: Bright

Effective Date: 11/11/2009



Front Panel Size: 79.5"w x 29.9375"h

Finishing

- As shown above.

NOTE - Graphic files must be @ 150 dpi finished size.

- These dimensions are for graphic layout purposes.



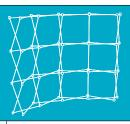
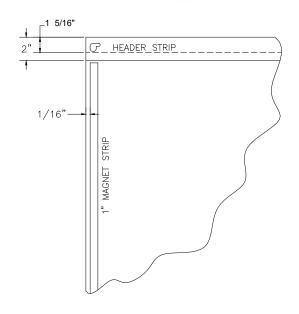
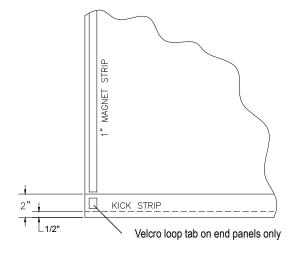




Table Top, Inline, and Island Pop Up Displays | Graphics NOT Included





PANEL SPECIFICATIONS

10' Curved Frame / 4 Front Panels (image size)

Panel Size 27 1/16" x 88 1/8" 1" Magnet End Cap 22" x 88 1/8" 1" Magnet Back Panel 32 1/4" x 88 1/8" 1" Magnet

Velcro on all back panels

End cap has velcro loop tab on kicker strip

Straight Frame / 3 Front Panels (image size)

Panel Size 29 5/16" x 88 1/8" 1" Magnet End Cap 31" x 88 1/8" 1" Magnet

End cap has velcro loop tab on kicker strip

Tabletop Frame - 2 Sections High (image size)

Panel Size 27 1/16" x 59 1/4" 1" Magnet Ends 22" x 59 1/4" 1" Magnet

Mini Tabletop Frame - 1 Section High (image size)

Panel Size 27 1/16" x 29 1/2" 1" Magnet Ends 22" x 29 1/2" 1" Magnet

Magnets

Magnet to metal system - side "A"

1/16" from edge on back of Duraflex panel

HANGER / KICKER STRIPS

	THICKNESS			THICKNESS	
Curved end cap panel – kicker	22" x 2"	.040	Straight end cap panel – kicker	31" x 2"	.040
Curved end cap panel – hanger	22" x 4"	.040	Straight end cap panel – hanger	31" x 4"	.040
Curved front panel	27 1/16" x 2"	.060	Straight front panel	29 5/16" x 2"	.125
Curved back panel	32 1/4" x 2"	.125			

NOTE: The shiny side of the hanger and kicker strips faces the front of the exhibit, and the haircell side faces the back of the exhibit.